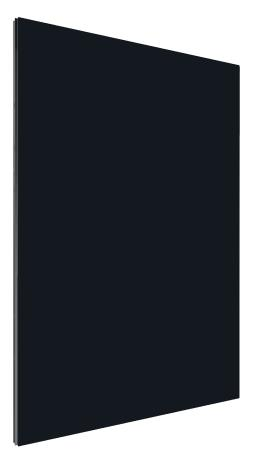


Series 6 *Plus* Bifacial.

455-480 Watt Thin Film Solar Module



19.0% HIGH BIN EFFICIENCY





Power Output (%)

30YR

LINEAR PERFORMANCE



Learn more about First Solar and Series 6 *Plus* Bifacial at firstsolar.com/S6 First Solar is once again setting the industry benchmark for reliable energy production, optimized design and environmental performance with Series 6 *Plus* Bifacial - the world's first bifacial thin film CdTe module. The advanced design significantly reduces balance of system, shipping, and operating costs while delivering more energy per nameplate watt.

More Lifetime Energy per Nameplate Watt

- Industry's best (0.3%) warranted degradation rate
- Superior temperature coefficient, spectral response and shading behavior
- Unlike crystalline silicon modules, First Solar's thin film technology does not experience losses from LID or LeTID
- Anti-reflective coated glass enhances energy production
- Added bifacial energy yield

Innovative Module Design

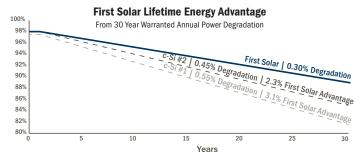
- Under-mount frame provides the cleaning and snowshedding benefits of a frameless module while protecting edges against breakage
- Innovative SpeedSlots combine the robustness of bottom mounting with the speed of top clamping while utilizing fewer fasteners to achieve the industry's fastest installation times and lowest mounting hardware costs
- Dual junction box design reduces wire management complexity and cost

Best In-Class Reliability & Durability

- Manufactured under one roof with 100% traceable QA/QC
- Independently tested and certified for reliable performance that exceeds IEC standards in high temperature, high humidity, extreme desert and coastal applications
- Inherently immune to and warranted against power loss from cell cracking
- Durable glass/glass construction

Best Environmental Profile

- Fastest energy payback time in the industry
- Carbon footprint that is 2.5X lower and a water footprint that is 3X lower than mono crystalline silicon panels on a life cycle basis
- Global PV module recycling services available through First Solar or customer-selected third-party



Series 6 *Plus* Bifacial.



Electrical Specifications

RATINGS AT STANDARD TEST CONDITIONS (1000W/m², AM 1.5, 25°C)²

SERIES 6 PLUS BIFACIAL MODEL TYPES: FS-6XXX-P-B / FS-6XXXA-P-B (XXX = NOMINAL POWER

Nominal Power ³ (-0/+5%)	P _{MAX} (W)	455		460		465		470		475		480	
		STC ⁴	BNPI⁵	STC	BNPI	STC	BNPI	STC	BNPI	STC	BNPI	STC	BNPI
Nominal Power	P _{MAX} (W)	455	464	460	469	465	474	470	479	475	485	480	490
Voltage at P _{MAX}	V _{MAX} (V)	187.8	187.8	188.8	188.8	189.8	189.8	191.1	191.1	191.5	191.5	192.8	192.8
Current at P _{MAX}	I _{MAX} (A)	2.42	2.47	2.44	2.49	2.45	2.50	2.46	2.50	2.48	2.53	2.49	2.54
Open Circuit Voltage	V _{OC} (V)	222.0	222.0	222.9	222.9	223.8	223.8	224.3	224.3	224.8	224.8	225.4	225.4
Short Circuit Current	I _{SC} (A)	2.58	2.63	2.59	2.64	2.60	2.65	2.61	2.66	2.61	2.66	2.62	2.67
Efficiency (%)	%	18.1 18.3		18.5 18.7		3.7	18.9		19.0				
Maximum System Voltage	V _{SYS} (V)	15006											
Limiting Reverse Current	I _R (A)	5.0											
Maximum Series Fuse	I _{CF} (A)	5.0											

TEMPERATURE CHARACTERISTICS

Module Operating Temperature Range	°C	-40 to +85
Temperature Coefficient of $P_{_{\text{MAX}}}$	T _K (P _{MAX})	-0.32%/°C [Temperature Range: 25°C to 75°C]
Temperature Coefficient of V_{oc}	$T_{\kappa}(V_{oc})$	-0.28%/°C
Temperature Coefficient of I_{sc}	Τ _κ (I _{sc})	+0.04%/°C
Nominal Operating Cell Temperature	°C	43
Bifaciality Factor	%	15±5

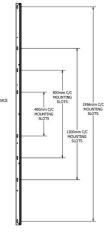
PACKAGING INFORMATION					
Model Type	Modules Per Pack	Packs per 40' Container			
FS-6XXX-P-B / FS-6XXXA-P-B	27	18			

Mechanical Specifications

ICTION

END CROSS BRACE-

MECHANICAL DESCRIPTION	l -		
Module/Glass Length	2024mm/2016mm		
Module/Glass Width	1245mm/1216mm		
Module/Glass Area	2.52m ² /2.45m ²		
Module Weight	34.0kg		
Leadwire ⁷	2.5mm ² , 733mm (+) & Bulkhead (-)		
Connectors	TE Connectivity PV4-S, or alternate		
Junction Box	IP68 Rated		
Bypass Diode	N/A		
Cell Туре	Thin film CdTe semiconductor, up to 268 cells		
Frame Material	Anodized Aluminum		
Front Glass	Heat strengthened		
Back Glass	Heat strengthened		
Encapsulation	Laminate material with edge seal		
Frame to Glass Adhesive	Silicone		
Load Rating ⁸	+/-2400Pa		



Certifications & Tests⁹

CERTIFICATIONS AND LISTINGS	EXTENDED DURABILITY TESTS
IEC 61215:2021 & 61730-1:2016 ⁶ , CE	IEC TS 63209-1 Extended Stress Test
IEC 61701 Salt Mist Corrosion	Long-Term Sequential
IEC 60068-2-68 Dust and Sand Resistance	Thresher Test
UL 61730	PID Resistant

IEC

Install in portrait only

- Limited power output and product warranties subject to warranty terms and conditions
- All ratings $\pm 10\%$, unless specified otherwise. Specifications are 2
- subject to change 3
- Measurement uncertainty applies 4 Frontside electrical ratings
- Bifacial Name Plate Irradiance, as per IEC 61215:2021 5
- 6 IEC 61730-1; 2016 Class II
- Leadwire length from junction box exit to connector mating surface
- 1500Pa tentative load rating for 1956mm mounting slots. Higher loads may be acceptable,subject to testing
 9 Testing Certifications/Listings pending

Disclaimer

CE All images shown are provided for illustrative purposes only and may not be an exact representation of the product. First Solar, Inc. reserves the right to change product images at any time without notice.

QUALITY & EHS

ISO 9001:2015

ISO 14001:2015

ISO 45001:2018 ISO 14064-3:2006

EPEAT Silver Registered

The information included in this Module Datasheet is subject to change without notice and is provided for informational purposes only. No contractual rights are established or should be inferred because of user's reliance on the information contained in this Module Datasheet. Please refer to the appropriate Module User Guide and Module Product Specification document for more detailed technical information regarding module performance, installation and use.

First Solar, the First Solar logo, and Series 6 are trademarks of First Solar, Inc., registered in the U.S. and other countries. Series 6 Plus, Series 6 Plus Bifacial and SpeedSlots are trademarks of First Solar, Inc. ©2023